



Help File for using mSBM App

(Last Updated on: 13 Oct 2015)

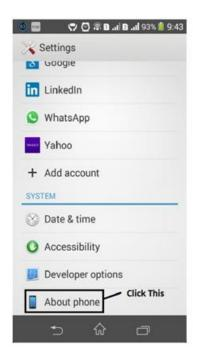
- 1. Make sure that android version must be 4.0 or higher and minimum required RAM size is **1GB**.
- 2. GPS Location must be enabled and set to **High accuracy**.
- 3. Device must have internet connectivity.
- Make sure that option Allow installation of apps from unknown sources must be checked (Go to Setting -> Security -> Unknown sources) before installation of APK file.
- 5. Reduce camera resolution before capturing the photographs.
- 6. Dial *#06# to know IMEI number of mobile.
- 7. Before using mSBM app, Please stop other apps running in the background and clear cache/temporary memory.
- 8. To clear cache/temporary memory use **Clean Master**. If user has not installed clean master on mobile, download it from https://play.google.com/store
- 9. For technical help call **011-24366372** between **9:00am 1:00pm** and **2:00pm 5:30pm (Monday Friday)**.

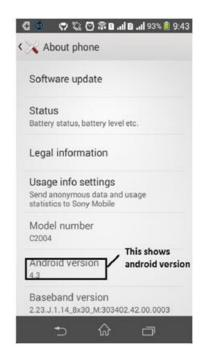
Note: States are requested to send request to Ministry for mobile Application training through VC

A. Check Android Version:

Go to **Setting -> About Phone -> Android version**

Please make sure that Android version must be 4.0 or higher.



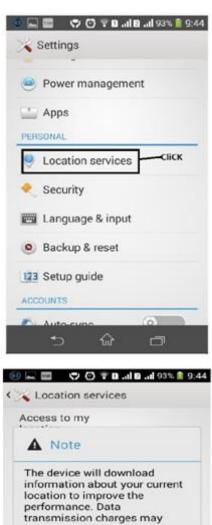






B. Enable GPS (Location Services)

Go to Setting -> Location Services -> Access to my location [ON]









Please make sure GPS (Location Services) is enabled (Switched ON).

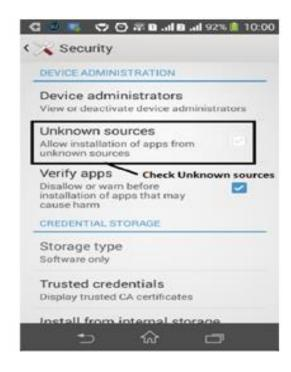




C. Allow Installation of apps from unknown sources

Go to **Setting -> Security -> Unknown Sources ->** Checked





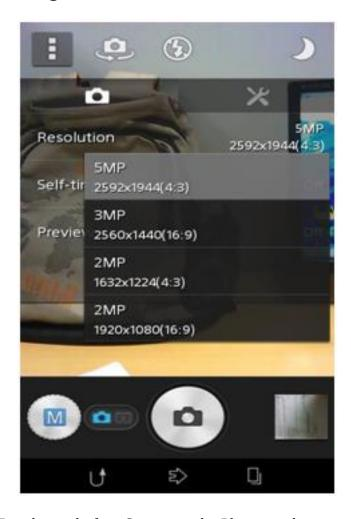
Please, make sure that option Allow Installation of apps from **Unknown Sources** is checked.





D. Reduce Camera Resolution

Go to Camera -> Setting -> Reduce Resolution



Reduce Camera Resolution before Capturing the Photographs.